Static Analysis of a Linux Distribution

Red Hat Kamil Dudka February 28th 2022



Why do we use static analysis at Red Hat?

• ... to find programming mistakes soon enough – example:

		C <mark>HECK_WARNING</mark> : it.d/squid:136:10: warning: Use "\${var:?}" to ensure this never expands to /* .
#	134	RETVAL=\$?
#	135	if [\$RETVAL -eq 0] ; then
#	136 ->	rm -rf \$SQUID_PIDFILE_DIR/*
#	137	start
#	138	else

https://bugzilla.redhat.com/1202858 - [UNRELEASED] restarting testing build of squid results in deleting all files in hard-drive

Static analysis is required for Common Criteria certification.



Agenda

1 Linux Distribution, Reproducible Builds

2 Static Analysis of a Linux Distribution

3 Dynamic Analysis and Formal Verification

Linux Distribution

- operating system (OS)
- based on the Linux kernel



a lot of other programs running in user space



usually open source

Upstream vs. Downstream

- Upstream SW projects usually independent
- Downstream distribution of upstream SW projects
 - Red Hat uses the RPM package manager



- Files on the file system owned by RPM packages:
 - Dependencies form an oriented graph over packages.
 - We can query package database.
 - We can verify installed packages.



Fedora vs. RHEL



- new features available early
- driven by the community (developers, users, ...)

RHEL (Red Hat Enterprise Linux)



- stability and security of existing deployments
- driven by Red Hat (and its customers)



Where do RPM packages come from?

- Developers maintain source RPM packages (SRPMs).
- Binary RPMs can be built from SRPMs using rpmbuild:

```
rpmbuild --rebuild git-2.30.2-1.fc34.src.rpm
```

Binary RPMs can be then installed on the system:

sudo dnf install git

Reproducible Builds

- Local builds are not reproducible.
- mock chroot-based tool for building RPMs:

mock -r fedora-rawhide-x86_64 git-2.30.2-1.fc34.src.rpm

koji – service for scheduling build tasks

koji build rawhide git-2.30.2-1.fc34.src.rpm

- Easy to hook static analyzers on the build process!
- Who cares about reproducible builds? https://reproducible-builds.org/who/projects/



Agenda

I Linux Distribution, Reproducible Builds

2 Static Analysis of a Linux Distribution

3 Dynamic Analysis and Formal Verification

Static Analysis of a Linux Distribution

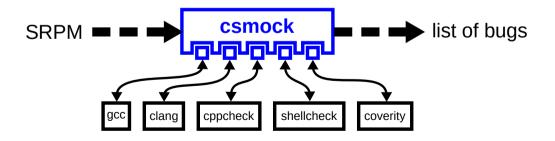
- Thousands of packages developed independently of each other.
- Huge number of (potential?) defects in certain projects.
- No control over technologies and programming languages.
- No control over upstream coding style.
- There is no person that would be familiar with all the code of a big project.

Static Analysis at Red Hat in Numbers

- Preliminary scan of all RHEL-9 packages in February 2021.
- Analyzed 480 million LoC (Lines of Code) in 3700 packages.
- 98.6 % packages scanned successfully.
- Approx. 680 000 potential bugs detected in total.
- Approx. one potential bug per each 750 LoC.

Analysis of RPM Packages

- Command-line tool to run static analyzers on RPM packages.
- One interface, one output format, plug-in API for (static) analyzers.
- Fully open-source, available in Fedora and CentOS.





csmock – Supported Static Analyzers

	с	C++	C#	Java	Go	JavaScript	PHP	Python	Ruby	Shell
gcc	\checkmark	\checkmark								
gcc -fanalyzer	\checkmark									
clanganalyze	\checkmark	\checkmark								
cppcheck	\checkmark	\checkmark								
coverity	\checkmark									
shellcheck										\checkmark
pylint								\checkmark		
bandit								\checkmark		
infer	\checkmark	\checkmark								
smatch	\checkmark									

Need more?

https://github.com/mre/awesome-static-analysis#user-content-programming-languages-1

What is important for developers?

The static analyzers need to:

- be fully automatic
- provide reasonable signal to noise ratio
- provide reproducible and consistent results
- be approximately as fast as compilation of the package
- support differential scans:
 - added/fixed bugs in an update?
 - https://github.com/csutils/csdiff

csmock – Output Format

Error: RESOURCE_LEAK (CWE-772):

src/fptr.c:460: alloc_fn: Storage is returned from allocation function "calloc". src/fptr.c:450: var_assin: Assigning: "e" = storage returned from "calloc(24UL, 1UL)". src/fptr.c:450: var_assin: Assigning: "e" = in "e = calloc(24UL, 1UL)" leaks the storage that "e" points to. # 448| if ((f = (strucd_fptr *) l->u,refp[l]->ent)->ent == NULL) { = 459|-> e = calloc (struct opd_ent), 1); # 451| if (e = NULL) # 451| Error: EPRCHECK MABHINE (OWF-A01):

Error: RESOURCE_LEAK (CWE-772):



csmock – Output Format

checker Error: RESOURCE LEAK (CWE-772): src/fptr.c:450: alloc fn: Storage is returned from allocation function "calloc". src/fptr.c:450: var_assign: Assigning: "e" = storage returned from "calloc(24UL, 1UL)". src/fptr.c:450: overwrite_var: overwriting "e" in "e = calloc(24UL, 1UL)" leaks the storage that "e" points to. # 4481 if ((f = (struct opd_fptr *) l->u.refp[i]->ent)->ent == NULL) # 4491 kev event e = calloc (sizeof (struct opd_ent), 1) # 450 -> # 4511 # 4521 CWE ID Error: CPPCHECK WARNING (CWE-401) src/fptr.c:464: error[memleak]: Memory leak: e # 462 Iocation info # 463 # 464 -> return ret: # 4651 other events Error: RESOURCE LEAK (CWE-772): returned from allocation function "calloc". src/fptr.c:450: alloc fn: src/fptr.c:450: var assign: Assigning: "e" = storage returned from "calloc(24UL, 1UL)". src/fptr.c:464: leaked storage: Variable "e" going out of scope leaks the storage it points to. # 4621 message associated with the key event # 4631 # 464 -> return ret; # 465 }

csmock - Output Format (Trace Events)

Error: RESOURCE LEAK (CVE-772): src/fptr.ci447 cond.true: Condition "i < 1->nrefs", taking true branch. src/fptr.ci447 cond.true: Condition "i < 1->nrefs", taking true branch. src/fptr.ci489: alloc.fn: Storage is returned from allocation function "calloc". src/fptr.ci489: alloc.fn: Storage is returned from allocation function "calloc". src/fptr.ci489: alloc.fn: storage true branch. src/fptr.ci489: alloc.flate: Condition "e == NULL", taking false branch. src/fptr.ci489: implicit back to the beginning of loop. src/fptr.ci489: cond_true: Condition "i < 1->nrefs", taking frue branch. src/fptr.ci489: cond_true: Condition "i < 1->nrefs", taking true branch. src/fptr.ci489: cond_true: Condition "i < 1->nrefs", taking true branch. src/fptr.ci489: cond_true: Condition "i < 1->nrefs", taking true branch. src/fptr.ci489: cond_true: Condition "i < 1->nrefs", taking true branch. src/fptr.ci489: cond_true: Condition "i < 1->nrefs", taking true branch. src/fptr.ci489: cond_true: Condition "i < 1->nrefs", taking true branch. src/fptr.ci489: cond_true: Condition "i < 1->nrefs", taking true branch. src/fptr.ci489: cond_true: Condition "i < 1->nrefs", taking true branch. src/fptr.ci489: cond_true: Condition "i < 1->nrefs", taking true branch. src/fptr.ci489: cond_true: Condition "i < 1->nrefs", taking true branch. src/fptr.ci489: cond_true: Condition "i < 1->nrefs", taking true branch. src/fptr.ci489: cond_true: Condition "i < 1->nrefs", taking true branch. src/fptr.ci489: cond_true: Condition i < 1 < 1->nrefs", taking true branch. src/fptr.ci489: cond_true: Condition i < 1 < 1->nrefs", taking true branch. src/fptr.ci489: cond_true: Condition i < 1 < 1->nrefs", taking true branch. src/fptr.ci489: cond_true: Condition i < 1 < 1->nrefs", taking true branch. src/fptr.ci489: cond_true: Condition i < 1 < 1->nrefs", taking true branch. src/fptr.ci489: cond_true: Condition i < 1 < 1->nrefs", taking true branch. src/fptr.ci489: cond_true: Condition i < 1 < 1->nrefs", taking true branch. src/fptr.ci480: cond_true: Condition i < 1 < 1

Red Hat

How could we fix all the 3 reports?

```
--- a/src/fptr.c
+++ b/src/fptr.c
@@ -438,28 +438,29 @@
GElf Addr
opd_size (struct prelink_info *info, GElf_Word entsize)
   struct opd_lib *l = info->ent->opd;
   int i;
   GElf_Addr_ret = 0:
   struct opd_ent *e;
   struct opd_fptr *f;
   for (i = 0; i < 1 - > nrefs; ++i)
     if ((f = (struct opd_fptr *) 1->u.refp[i]->ent)->ent == NULL)
       £
        e = calloc (sizeof (struct opd_ent), 1);
        if (e == NULL)
             error (O. ENOMEM. "%s: Could not create OPD table".
                     info->ent->filename):
             return -1:
        e \rightarrow val = f \rightarrow val:
        e \rightarrow gp = f \rightarrow gp:
        e->opd = ret | OPD_ENT_NEW;
        f \rightarrow ent = e;
        ret += entsize:
```

return ret:

÷.

Upstream vs. Enterprise

Different approaches to static analysis:

- Upstream
 - Fix as many bugs as possible.
 - False positive ratio increases over time!
- Enterprise
 - Run differential scans to verify code changes.
 - Up to 10% of bugs usually detected as new in an update.
 - Up to 10% of them usually confirmed as real by developers.



Agenda

I Linux Distribution, Reproducible Builds

2 Static Analysis of a Linux Distribution

3 Dynamic Analysis and Formal Verification



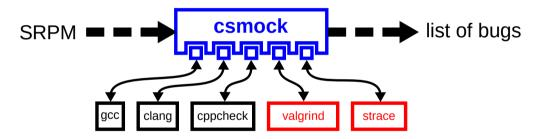
Dynamic Analysis

- Executes code in a modified run-time environment.
- Embedded in compilers: address sanitizer, thread sanitizer, UB sanitizer, ...
- Standalone tools: valgrind, strace, ...
- Not so easy to automate as static analysis.
- Good to have some test-suite to begin with.



Dynamic Analysis of RPM Packages

Experimental csmock plug-ins for valgrind and strace:



- \$ sudo yum install csmock-plugin-valgrind
- \$ csmock -t valgrind -r fedora-rawhide-x86_64 *.src.rpm

Tests Embedded in RPM Packages

\$ fedpkg clone -a logrotate
\$ cd logrotate
\$ grep -A6 '%build' logrotate.spec
%build
%configure
%make build

%check

%make_build check

\$ fedpkg srpm
\$ rpmbuild --rebuild *.src.rpm

Dynamic Analysis of RPM Packages – Simple Approach

- Dynamic analyzers usually support tracing of child processes.
- Let's combine it together:
 - valgrind --trace-children=yes rpmbuild --rebuild *.src.rpm
 - strace --follow-forks rpmbuild --rebuild *.src.rpm
- But did we want to dynamically analyze rpmbuild, bash, make, etc.?
 - This makes the analysis extremely slow.
 - We get reports unrelated to *.src.rpm.

Dynamic Analysis of RPM Packages – Better Approach

- Produce binaries that will launch a dynamic analyzer for themselves.
- We can use a compiler wrapper to instrument the build of an RPM package:

```
$ export PATH=$(cswrap --print-path-to-wrap):$PATH
$ export CSWRAP_ADD_CFLAGS=-Wl,--dynamic-linker,/usr/bin/csexec-loader
$ export CSEXEC_WRAP_CMD=valgrind
$ rpmbuild --rebuild *.src.rpm
```

• Only binaries produced in %build will run through valgrind in %check.

Program Interpreter

Program interpreter specified by shebang:

\$ head -1 /usr/bin/yum

#!/usr/bin/python3

Program interpreter specified by ELF header:

\$ file /sbin/logrotate
/sbin/logrotate: ELF 64-bit LSB shared object, x86-64, version 1 (SYSV),
dynamically linked, interpreter /lib64/ld-linux-x86-64.so.2, BuildID[sha1]=...

ELF interpreter can be set to a custom value when linking the binary:
 \$ file ./logrotate
 ./logrotate: ELF 64-bit LSB shared object, x86-64, version 1 (SYSV),
 dynamically linked, interpreter /usr/bin/csexec-loader, BuildID[sha1]=...

Wrapper of Dynamic Linker – Implementation

- csexec works as a wrapper of the system dynamic linker: https://github.com/csutils/cswrap/wiki/csexec
- \$CSEXEC_WRAP_CMD can specify a dynamic analyzer to use.

· . . .

Wrapper of Dynamic Linker – Evaluation

- No completely unrelated bug reports.
- Minimal performance overhead.
- Minimal interference with commonly used testing frameworks.
- Able to successfully run upstream test-suite of GNU coreutils (without valgrind).
- Some tests fail if we wrap them by valgrind though:
 - a test that verifies the count open file descriptors
 - a test that intentionally sets non-existing \$TMPDIR

Automation of Formal Verification (AUFOVER)

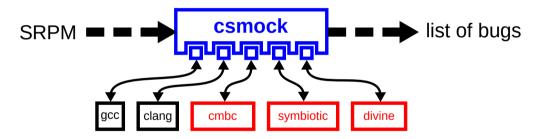
- Project supported by Technology Agency of the Czech Republic: https://starfos.tacr.cz/en/project/TH04010192
- Driven by Honeywell as the main participant.
- Red Hat was integrating tools developed at Masaryk University:
 - Divine explicit-state model checking
 - Symbiotic instrumentation, slicing and symbolic execution
- Now available in Fedora:

 $\tt https://lists.fedoraproject.org/archives/list/devel@lists.fedoraproject.org/thread/RQBBWQOCMYVVEAIGMTX4MNHBIRALRNA3/devel@lists.fedoraproject.org/thread/RQBBWQOCMYVVEAIGMTX4MNHBIRALRNA3/devel@lists.fedoraproject.org/thread/RQBBWQOCMYVVEAIGMTX4MNHBIRALRNA3/devel@lists.fedoraproject.org/thread/RQBBWQOCMYVVEAIGMTX4MNHBIRALRNA3/devel@lists.fedoraproject.org/thread/RQBBWQOCMYVVEAIGMTX4MNHBIRALRNA3/devel@lists.fedoraproject.org/thread/RQBBWQOCMYVVEAIGMTX4MNHBIRALRNA3/devel@lists.fedoraproject.org/thread/RQBBWQOCMYVVEAIGMTX4MNHBIRALRNA3/devel@lists.fedoraproject.org/thread/RQBBWQOCMYVVEAIGMTX4MNHBIRALRNA3/devel@lists.fedoraproject.org/thread/RQBBWQOCMYVVEAIGMTX4MNHBIRALRNA3/devel@lists.fedoraproject.org/thread/RQBBWQOCMYVVEAIGMTX4MNHBIRALRNA3/devel@lists.fedoraproject.org/thread/RQBBWQOCMYVVEAIGMTX4MNHBIRALRNA3/devel@lists.fedoraproject.org/thread/RQBBWQOCMYVVEAIGMTX4MNHBIRALRNA3/devel@lists.fedoraproject.org/thread/RQBBWQOCMYVVEAIGMTX4MNHBIRALRNA3/devel@lists.fedoraproject.org/thread/devel@lists.fedoraproject.org/thread/devel@lists.fedoraproject.org/thread/devel@lists.fedoraproject.org/thread/devel@lists.fedoraproject.org/thread/RQBBWQOCMYVVEAIGMTX4MNHBIRALRNA3/devel@lists.fedoraproject.org/thread/RQBBWQOCMYVVEAIGMTX4MNHBIRALRNA3/devel@lists.fedoraproject.org/thread/RQBBWQOCMYVVEAIGMTX4MNHBIRALRNA3/devel@lists.fedoraproject.org/thread/RQBBWQOCMYVVEAIGMTX4MNHBIRALRNA3/devel@lists.fedoraproject.org/thread/RQBWQOCMYVVEAIGMTX4MNHBIRALRNA3/devel@lists.fedoraproject.org/thread/RQBWQOCMYVVEAIGMTX4MNHBIRALRNA3/devel@lists.fedoraproject.org/thread/RQBWQOCMYVVEAIGMTX4MNHBIRALRNA3/devel@lists.fedoraproject.org/thread/RQBWWQOCMYVVEAIGMTX4MNHBIRALRNA3/devel@lists.fedoraproject.org/thread/RQBWWQOCMYVVEAIGMTX4MNHBIRALRNA3/devel@lists.fedoraproject.org/thread/RQBWWQOCMYVVEAIGMTX4MNHBIRALRNA3/devel@lists.fedoraproject.org/threadvedwocmYVVEAIGMTX4MNHBIRALRNA3/devel@lists.fedoraproject.org/threadvedwocmYVVEAIGMTX4MNHBIRALRNA3/devel@lists.fedoraproject.fedoraproject.fedoraproject.fedoraproject.fedoraproject.fedoraproject.fedoraproje$



Formal Verification of RPM Packages

Experimental csmock plug-ins for CBMC, Symbiotic, and Divine:



\$ sudo yum install csmock-plugin-symbiotic

\$ csmock -r fedora-34-x86_64 -t symbiotic \${pkg}.src.rpm

Example - Report from Symbiotic

Error: SYMBIOTIC WARNING: [#def1]

libp11-0.4.11/examples/auth.c:96: error: memory error: out of bound pointer libp11-0.4.11/examples/auth.c:96: note: call stack: function main (=2, =0) libp11-0.4.11/examples/auth.c:96: note: Additional Info: address: (ReadLSB w64 0 PKCS11 find token):(Add w64 24 libp11-0.4.11/examples/auth.c:96: note: Additional Info: (ReadLSB w64 0 PKCS11 find token off)) libp11-0.4.11/examples/auth.c:96: note: Additional Info: example: 0:279 libp11-0.4.11/examples/auth.c:96: note: Additional Info: segment range: [0, 18446744073709551615] libp11-0.4.11/examples/auth.c:96: note: Additional Info: offset range: [0, 18446744073709551615] libp11-0.4.11/examples/auth.c:96: note: Additional Info: pointing to: none libri1-0.4.11/examples/auth.c:75:8: note: Non-deterministic values: PKCS11 CTX new: len 8 bytes. [8 times 0x0] (i64: 0) libp11-0.4.11/examples/auth.c:78:7: note: Non-deterministic values: PKCS11 CTX load: len 4 bytes. [4 times 0x0] (i32: 0) libp11-0.4.11/examples/auth.c:87:7: note: Non-deterministic values: PKCS11 enumerate slots: len 4 bytes, [4 times 0x0] (i32: 0) libp11-0.4.11/examples/auth.c:95:9: note: Non-deterministic values: PKCS11 find token: len 8 bytes, [0x1]7 times 0x0] (i64: 1) libp11-0.4.11/examples/auth.c:95:9: note: Non-deterministic values: PKCS11 find token: (offset): len 8 bytes, [8 times 0x0] (i64: 0) # 961-> if (slot == NULL || slot->token == NULL) { # #



AUFOVER – **Experiments**

- Unable to complete formal verification for most RPM packages.
- Timeouts help to get partial results in a predictable amount of time.
- aufover-benchmark (covered by CI) is now publicly available: https://github.com/aufover/aufover-benchmark
- Our experiments can be easily reproduced on any Fedora system!



Slides Available Online

https://kdudka.fedorapeople.org/muni22.pdf